

# **KONE KDS 220 SIGNALIZATION**

Excellent usability and durable materials make the KONE KDS 220 a reliable choice.



Add the finishing touch to your elevator with our user-friendly KONE KDS 220 signalization. Whatever your elevator car interior, the timeless design of KONE KDS 220 is an easy match with its carefully crafted details and stylish lines.

#### **FEATURES**

- The floor information is clear and bright with good contrast, making it easy to read at a glance.
- The black and white operating buttons are easy-to-see and durable.
- The sleek steel and tempered glass materials retain their appearance for longer.
- The faceplate finishing is durable silver brushed stainless steel.
- The display is available in white and amber segmented LED and standard LCD. For landings, the indicator is combined with the landing call station.
- The available language options are English, simplified Chinese and traditional Chinese.

#### CAR OPERATING PANEL (COP)





Display is available in white and amber segmented LED and standard LCD.

#### Handicap COP

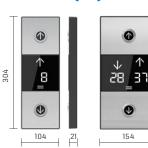


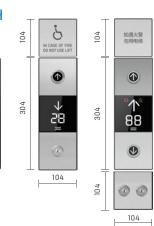
#### Keypad handicap COP

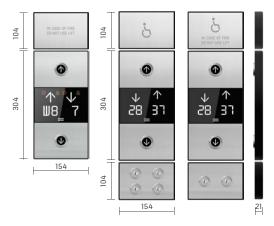


### LANDING DEVICES

## LANDING CALL STATION WITH INDICATOR (LCI)



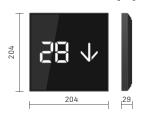




#### LANDING CALL STATION (LCS)



#### HALL INDICATOR (HI)



#### HALL LANTERN (HL)



#### **BUTTONS**

#### Surface mounted











Collar finishing silver brushed stainless steel

#### KONE CORPORATION

#### www.kone.com