KONE SIGNAL Our versatile, modern signalization range has everything you need to ensure clear guidance and make elevators as easy as possible for people to use. It includes flush and surface-mounted devices with a huge variety of options to cater for every possible design vision and practical requirement, including vandal-resistant features and options to ensure elevators are accessible for the visually impaired.

KDS 330 - BUILT FOR TODAY, READY FOR TOMORROW



The flush-mounted KDS 330 signalization family for residential and commercial buildings is a revolution in elevator design. Its modular structure means you can swap out different elements - such as the faceplate, display, and even buttons – to add new functions and create a unique look and feel. KDS330 touchless option available.



CAR OPERATING PANEL (COP)



FINISHES



KONE MEDIASCREEN





10.4" Horizontal TFT LCD 12.1" Horizontal TFT LCD 12.1" Vertical TFT LCD 15" Horizontal TFT LCD 15" Vertical TFT LCD

HALL LANTERNS AND INDICATORS



LANDING CALL STATIONS








FOOT BUTTON

KDS 660 - FLEXIBLE ELEGANCE


The KDS 660 signalization family brings together excellent usability and striking visual design.

Ideal for offices, hotels, and high-end residential complexes, these elegant devices feature acrylic, glass, and stainless steel to add a touch of luxury to the elevator user experience.

CAR OPERATING PANEL (COP)



FINISHES



KDS 220 - EXCELLENT USABILITY

Excellent usability and durable materials make the KONE KDS 220 a reliable choice. Whatever your elevator car interior, the timeless design provides the perfect complement.

CAR OPERATING PANEL (COP)



Partial height COP



AR.

.

Simplex LCI

#

Mounting types

Surface mounted: landing, partial height & horizontal COP Flush mounted: full-height COP

Buttons

Round surface mounted. Braille as an option, Round surface mounted without braille & square surface mounted with braille for EN81-70-2018. Relief marking round surface button for

EN81-70 2021 A1 hieght COP

LANDING DEVICES

Duplex LC

FINISHES



BUTTONS



Silver stainless steel with Braille



Black glass



Silver stainless steel



Relief marking round surface

LANDING **CALL STATION**



LCS without indicator

HALL LANTERNS & INDICATORS






HL

KSS 280 - MODERN DURABILITY

The KSS 280 signalization family is designed to provide simple, reliable quidance in low and medium-rise residential buildings. Available with a partial or full-height COP, it features a sleek, hardwearing stainless steel faceplate and clear segmented LCD displays for the COP and landing devices.



KSS 140 - READY FOR ANYTHING



Hin I

PERM

The KSS 140 vandal-resistant signalization family is designed for low and mid-rise buildings where the elevator equipment needs to be able to cope with tough challenges. Everything from the faceplate to the buttons, displays, and even the screws, is designed to be vandal resistant. KSS 140 signalization complies with the EN81-71 (Cat 1) standard for vandal-resistant elevators.

CAR OPERATING PANEL (COP)

Faceplate finishes Asturias Satin Brushed Stainless Steel (F)

Scottish Quad Textured Stainless Steel (K)

Displays Scrolling dot matrix (amber)

KSC 143PH. Partial height KSC 143FH, Full height with new button design complies with EN81-70 2021 A1

LANDING DEVICES

